# **Draka UC Connectivity**

**Universal Cabling System** 

### Draka Cat5e Unscreened 1U/19" 24 Port Horizontal Patch Panel

Part Number – YPPBP03128



#### **Overview**

- Plastic Free Eco-Packaging Pack of 1
- Supports Gigabit Ethernet
- o 90° IDC 110/LSA Plus style punch down
- o Supplied with Cage nuts/Screws & Nylon ties
- Earth/Grounding point

#### **Product Description**

Draka Cat5e UTP Horizontal Patch Panels are designed to meet and exceed Cat5e performance according to latest ISO and TIA standards. Designed for ease of installation with built in rear cable management at a 90° angle to the panel facia for cable fixing. The panel has screen printed port numbers and label designation area for fast and easy labeling on site. Dual 110/LSA Plus IDC design for use with both LSA Plus and 110 impact tools. For standards compliance to BS EN 50310 and BS EN 50174-1, the panel is provided with an earth/grounding point with star washer and screw supplied for an earth cable attachment.

### **Product Specification**

Number of ports	24
Type of connector	Jack RJ45 8P8C
Category	Cat5e
Connection Type	110 / LSA-PLUS
Number of rack units	1U
Panel material	SPCC
Colour	Black
Mounting type	19inch mounting

© PRYSMIAN GROUP 2020, All Rights Reserved

All sizes and values without tolerances are reference values. Specifications are for product as supplied by Prysmian: any modification or alteration afterwards of product may give different result.

The information contained within this document must not be copied, reprinted or reproduced in any form, either wholly or in part, without the written consent of Prysmian. The information is believed to be correct at the time of issue. Prysmian reserves the right to amend this specification without prior notice. This specification is not contractually valid unless specifically authorised by Prysmian.



# **Draka UC Connectivity**

**Universal Cabling System** 

Height	44.45mm
Width	482.6mm
Depth	111.4mm
Wiring configuration	T568A/B
Plug Insertion Life	Min 750 Insertions
RJ45 Contact	Phosphor Bronze with 50u'' gold plating
Contact Force	100 Grams with FCC Compliant Plug
Plug Retention Force	50N (11lbs) for 60s ±5s
IDC material	Phosphor Bronze with Tin plated
IDC Contacts Max life expectancy	200 times
AWG Range	23 – 26
Operating Temperature Range	-10°C to 60°C
Storage Temperature Range	-40°C to 70°C

## **Electrical Specification**

Insulation Resistance	500ΜΩ
Dielectric Withstanding Voltage	1000V AC
Current Rating	1.5A
DC resistance	0.1Ω max
Contact Resistance	20mΩ

The information contained within this document must not be copied, reprinted or reproduced in any form, either wholly or in part, without the written consent of Prysmian. The information is believed to be correct at the time of issue. Prysmian reserves the right to amend this specification without prior notice. This specification is not contractually valid unless specifically authorised by Prysmian.



<sup>©</sup> PRYSMIAN GROUP 2020, All Rights Reserved

All sizes and values without tolerances are reference values. Specifications are for product as supplied by Prysmian: any modification or alteration afterwards of product may give different result.

# **Draka UC Connectivity**

**Universal Cabling System** 

## **Standards Complied**

ISO/IEC 11801-1:2017 (Ed 1.0)	Information technology - Generic cabling for customer premises: Part 1 General Requirements
ISO/IEC 11801-2: 2017 (Ed. 1.0)	Information technology — Generic cabling for customer premises — Part 2: Office premises
EN 50173-1:2018 (Ed 1.0)	Information technology. Generic cabling systems - General requirements
EN 50173-2:2018 (Ed 1.0)	Information technology. Generic cabling systems - Office premises
IEC 60603-7-2: 2010 (Ed. 2.0)	Connectors for electronic equipment - Detail specification for 8-way, unshielded, free and fixed connectors, for data transmissions with frequencies up to 100 MHz
TIA-568.2-D: 2018	Balanced Twisted-Pair Telecommunications Cabling and Components Standards
ANSI/EIA-310-D	Electronic Industries Association standard for horizontal spacing, vertical hole spacing, rack opening and front panel width
IEC 60297-3-100	Mechanical structures for electronic equipment - Dimensions of mechanical structures of the 482,6 mm (19 in) series - Part 3-100: Basic dimensions of front panels, subracks, chassis, racks and cabinets
BS EN 50310:2016	Telecommunications bonding networks for buildings and other structures
RoHS	Restriction of Hazardous Substances Directive 2011/65/EU & 2015/863/EU
REACH	Regulation (EC) No 1907/2006 - Registration, Evaluation, Authorisation and Restriction of Chemicals EC1907/2006

The information contained within this document must not be copied, reprinted or reproduced in any form, either wholly or in part, without the written consent of Prysmian. The information is believed to be correct at the time of issue. Prysmian reserves the right to amend this specification without prior notice. This specification is not contractually valid unless specifically authorised by Prysmian.



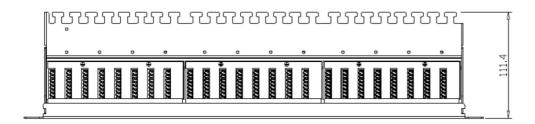
<sup>©</sup> PRYSMIAN GROUP 2020, All Rights Reserved

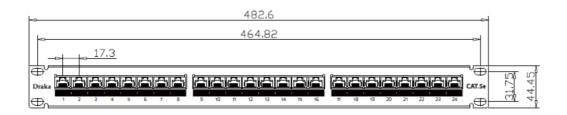
All sizes and values without tolerances are reference values. Specifications are for product as supplied by Prysmian: any modification or alteration afterwards of product may give different result.

# **Draka UC Connectivity**

**Universal Cabling System** 

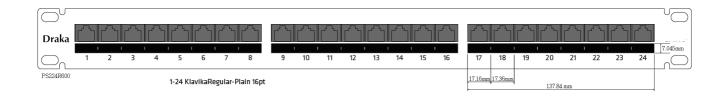
### **Product Drawings**







#### Labelling



© PRYSMIAN GROUP 2020, All Rights Reserved

All sizes and values without tolerances are reference values. Specifications are for product as supplied by Prysmian: any modification or alteration afterwards of product may give different result.

The information contained within this document must not be copied, reprinted or reproduced in any form, either wholly or in part, without the written consent of Prysmian. The information is believed to be correct at the time of issue. Prysmian reserves the right to amend this specification without prior notice. This specification is not contractually valid unless specifically authorised by Prysmian.

